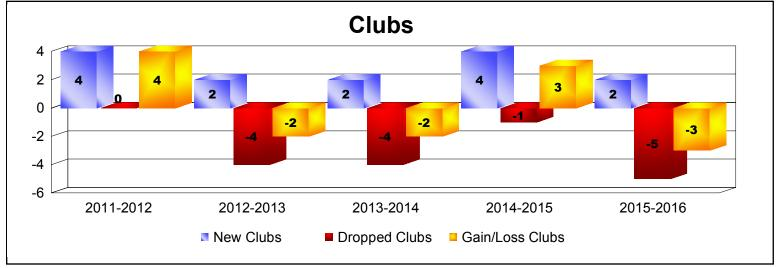
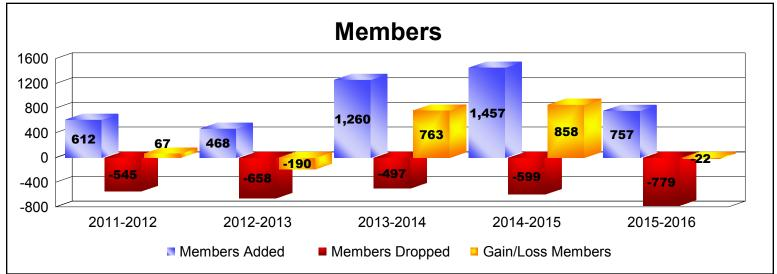
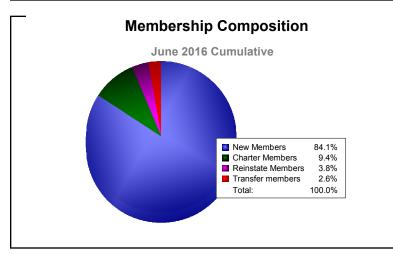
District 330 A

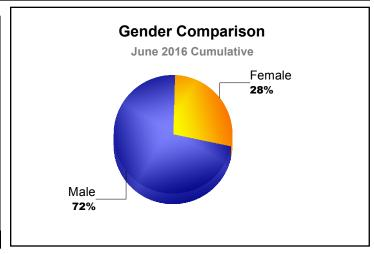
As of June 2016 Cumulative

Year	New Clubs	Dropped Clubs	Gain/ Loss Clubs	New Members	Charter Members	Reinstate Members	Transfer Members	Total Member Added	Total Members Dropped	Gain/ Loss Members
2011-2012	4	0	4	462	116	27	7	612	-545	67
2012-2013	2	-4	-2	382	65	14	7	468	-658	-190
2013-2014	2	-4	-2	1167	65	14	14	1260	-497	763
2014-2015	4	-1	3	1294	120	25	18	1457	-599	858
2015-2016	2	-5	-3	637	71	29	20	757	-779	-22
Average	3	-3	0	788	87	22	13	911	-616	295









MBR0065 Page 1 of 1 9/15/2016 10:43:42AM